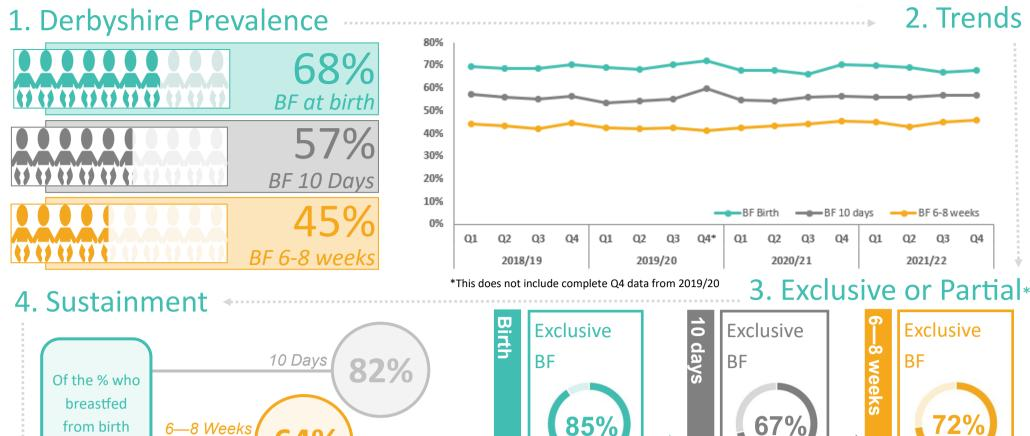
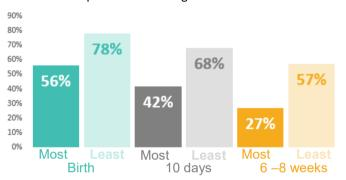
## Breastfeeding in Derbyshire at birth, 10 days and 6-8 weeks (Q1 - Q4 2021/22)



## 5. Prevalence & Deprivation

Breastfeeding prevalence comparing the most deprived decile to the least deprived decile using the latest IMD data.



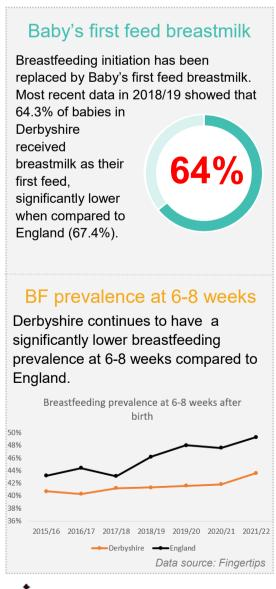
#### Breastfeeding by Age Breastfeeding by Ethnicity 90% 80% 60% 50% 40% 30% 20% 10% 20-29 White Under 20 30-39 Black/African/ Mixed/ White 40+ Asian/

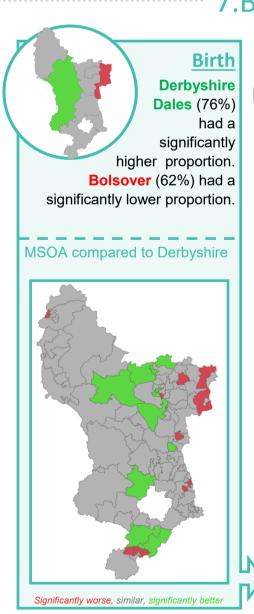
■ BF at birth ■ BF at 10 days ■ BF at 6-8 weeks

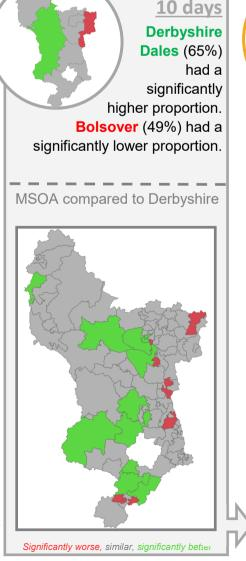
\*Out of all women who were breastfeeding, this is the % of women, at each time cohort, who were exclusively breastfeeding without formula

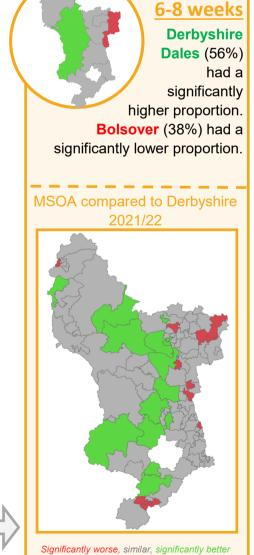
# 8. Fingertips

## 7. Breastfeeding compared to Derbyshire









6. Age and Ethnicity



